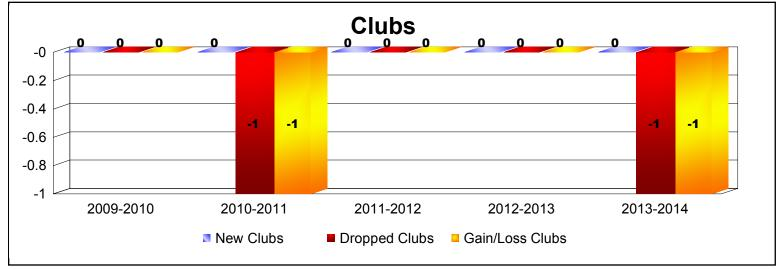
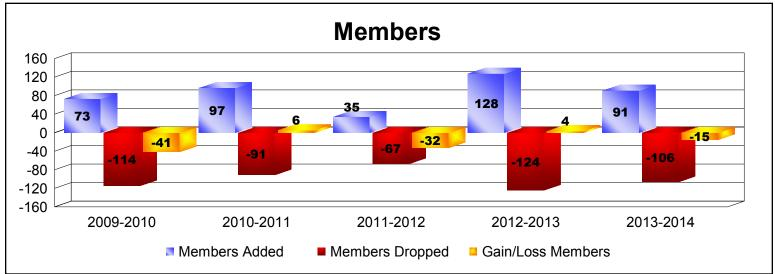
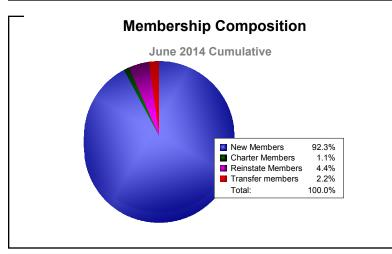
District 104 D

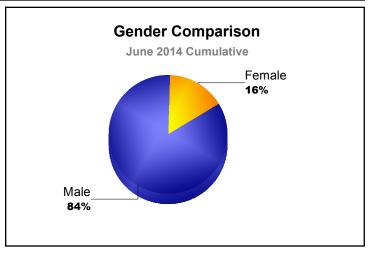
As of June 2014 Cumulative

Year	New Clubs	Dropped Clubs	Gain/ Loss Clubs	New Members	Charter Members	Reinstate Members	Transfer Members	Total Member Added	Total Members Dropped	Gain/ Loss Members
2009-2010	0	0	0	71	0	2	0	73	-114	-41
2010-2011	0	-1	-1	93	0	3	1	97	-91	6
2011-2012	0	0	0	34	0	0	1	35	-67	-32
2012-2013	0	0	0	122	0	1	5	128	-124	4
2013-2014	0	-1	-1	84	1	4	2	91	-106	-15
Average	0	0	0	81	0	2	2	85	-100	-16









MBR0065 Page 1 of 1 9/2/2014 12:32:47PM